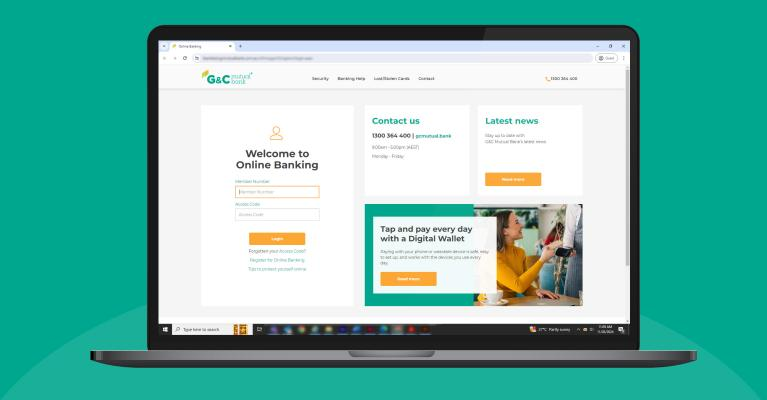
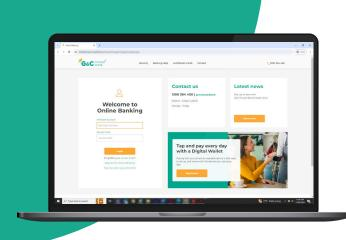


How to change your card PIN

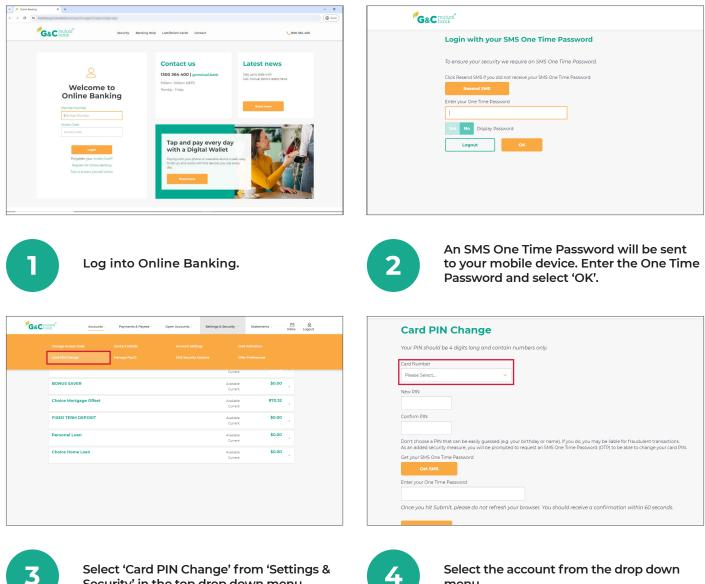


We're ready to help you 1300 364 400 | www.gcmutual.bank It's your bank, because you own it.





Change your card PIN



Security' in the top drop down menu.

4

Select the account from the drop down menu.

Card PIN Change	New PIN	
Your PIN should be 4 digits long and contain numbers only.		
Card Number	Confirm PIN	
New PIN		
	2 3 0	
	1 6 8	
5 7 0		
9 1 8	7 9 4	
3 4 6	🗵 5 ok	
X 2 ok	Don't choose a PIN that can be easily guessed (e.g. your birthday or name). If you do, you may be liable f As an added security measure, you will be prompted to request an SMS One Time Password (OTP) to be	
Confirm PIN	Get your SMS One Time Password	
	Get SMS	
5 Enter a new PIN using the virtual keypad.	6 Confirm your PIN using the virtual keypad.	
 ✓ 5 ok 	Card PIN Change	
Don't choose a PIN that can be easily guessed (e.g. your birthday or name). If you do, you may be liable fo As an added security measure, you will be prompted to request an SMS One Time Password (OTP) to be a	PIN change successful	
Get your SMS One Time Password Cet SMS	Your PIN should be 4 digits long and contain numbers only.	
	Card Number	
Enter your One Time Password		
Once you hit Submit, please do not refresh your browser. You should receive a confirmation		
	New DIN	
	New PIN	
Submit	New PIN	



Select 'Get SMS' to send a text containing a One Time Password to your mobile device. Enter the One Time Password in the field and select 'Submit'.

\mathbf{O}	

Once submitted, you will see a notification that your PIN change has been successful.

Don't choose a PIN that can be easily guessed (e.g. your birthday or name). If you do, you may be liable for

lt's your bank, because you own it.

G&C Mutual Bank

1300 364 400 info@gcmutual.bank www.gcmutual.bank

G&C Mutual Bank Limited ABN 72 087 650 637 | AFSL and Australian Credit Licence 238311

